



Canalside Community Food

a community supported agriculture scheme

Farm Finances







Canalside Community Food Limited

Business Model:

- a) community supported agriculture scheme whereby growers and consumers share the ris
- b) registered as a Community Benefit Society (March 2018) but previously company limited
- c) prepared, launched and executed a community share offer campaign to raise share cap
- e) produce seasonal shares and we now have 160 paying shares going out weekly
- f) associated community activities include work sessions (for members and volunteers), se

Canalside Community Food Limited

Fruit and Veg production

- a) 10 acres in organic horticultural rotation, 1 acre fruit, grade 3-4 soil, certified organic
- b) veg and fruit shares are seasonal from field and polytunnels, nothing is bought in so the wide
- c) overseen by staff team (3 growers, 1 admin, 1 finance) 2.5 FTE
- d) steering committee guides strategy and employs staff, ensures business legally compliant, n
- e) 321 unique members (of CBS); veg and fruit shares (160), social members (52), investor me
- f) social and produce members pay £24 annual membership per 'family'
- g) produce members pick up weekly shares (small (£32/month), medium (£48) or large (£70)) of
- h) investor members receive a nominal 2% interest on community shares when there is a surpl

Canalside Community Food Limited

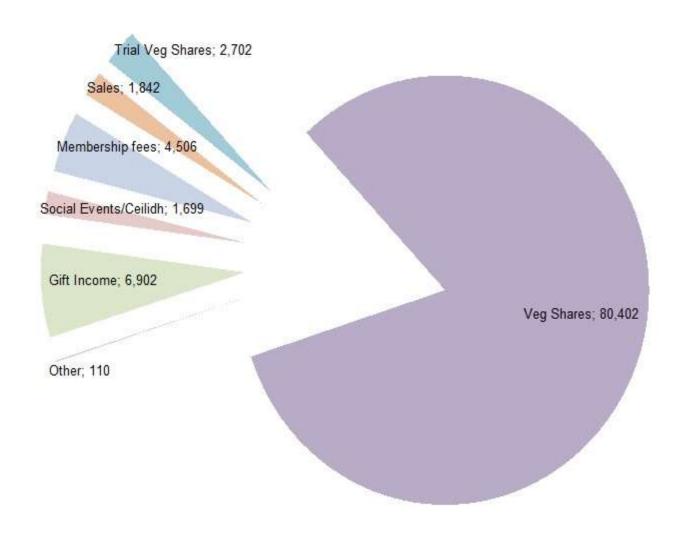
So how does it all look financially?



Finance Update: Income 2018- 19

	Veg Shares	£80,402	
	Trial Veg Shares	£2,702	veg and fruit shares
	Sales	£1,842	
(Membership fees	£4,506	> Membership
	Social Events/Ceilidh	£1,699	
	Gift Income	£6,902	Land purchase
	Other	£110	
	Total Income	£98,163	

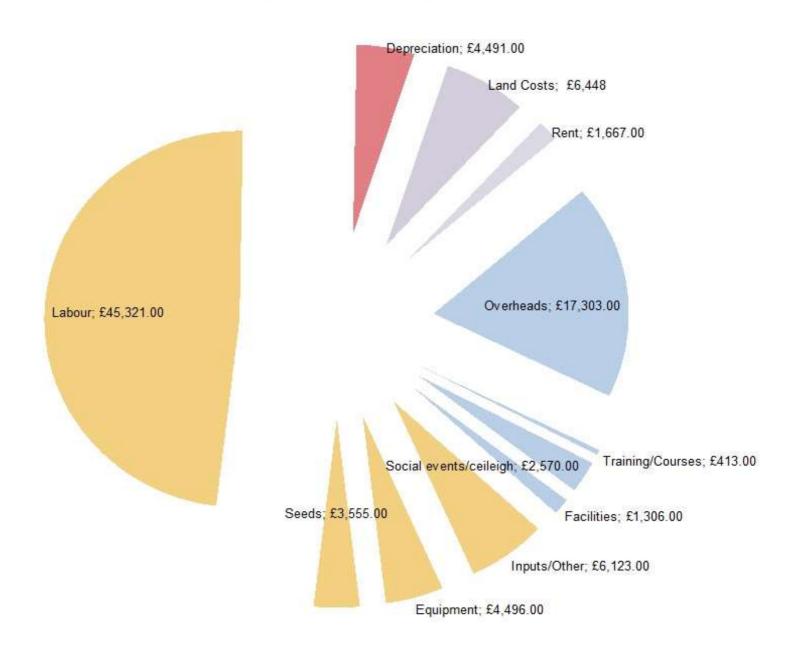
Total Income = £98,163



Finance Update: Spend 2018- 19

Labour	£45,321	
Seeds	£3,555	Cost of growing
Equipment	£4,496	oost or growing
Inputs/Other	£6,123	
Facilities	£1,306	
Social events/ceileigh	£2,570	
Training/Courses	£413	> Overheads
Overheads	£17,303	
Rent	£1,667	Costs of buying
Land Costs	£6,448)
Depreciation	£4,491	→ Depreciation
Total Spend	£93,693	

Expenditure = £93,693



Finance Update: Putting it all together 2018- 19

2018/19

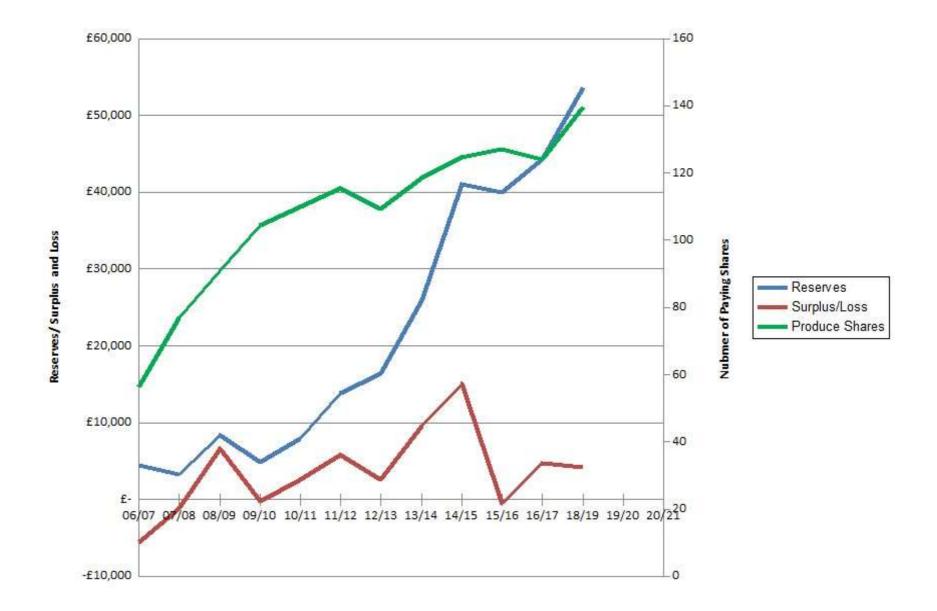
TOTAL INCOME	£98,163	
EXPENDITURE		
Costs	£59,495	
Overheads	£29,707	
Depreciation	£4,491	
TOTAL SPEND	£93,693	
SURPLUS FOR YEAR BEFORE TAX	£4,470	
TAX	£400	
SURPLUS AFTER TAX	£4,070 Bottom line	Э
BALANCE SHEET ITEMS		
Land Assets	£105,000	
Assets Bought for Depreciation	£2,443	
Loans	£0	

Finance Update: Balance Sheet 2018-19

Fixed Assets		
Tangible Assets	£114,274	
Current Assets		
Prepayments and accrued income	£23	
Cash at Bank and in hand	£45,379	
Creditors		
Falling due in one year	-£1,042	
Net current assets	£44,337	
Total Assets Less Current Liabilities	£158,611	
NET ASSETS	£158,611 Surplus	
Members Funds	+funds carried forward 2017 = Reserve	ards
Members Share Capital	£105,000	
Total Funds	£158,611	

2018/19

Trends over time......



Thank You

